

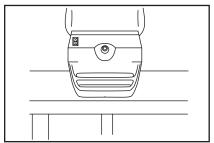
SideStream nebulizers



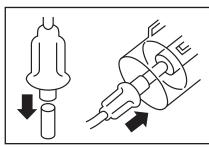


Before using SideStream for the first time, read the instructions for use booklet.

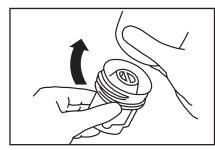
How to use your SideStream nebulizer



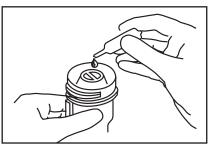
1. Place compressor on a solid surface.



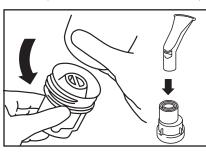
2. Connect tubing to the compressor and medicine cup.



3. Unscrew lid.



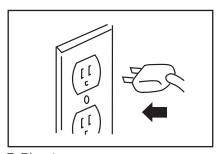
4. Fill medicine cup.




5. Replace lid.
Connect mouthpiece.



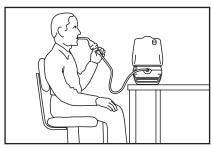
6. Do not tip SideStream.



7. Plug in compressor.



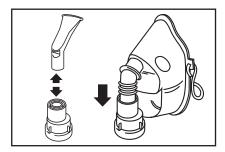
8. Turn switch on.



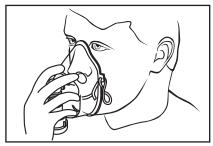
9. Sit upright, relax, and slowly breathe in and out.



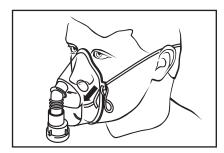
If you need to use a SideStream adult or pediatric mask...



1. Replace mouthpiece with mask adaptor and mask.



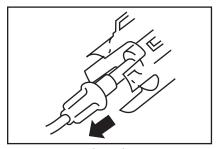
2. Place mask over nose and mouth.



3. Place strap over head and adjust.

Cleaning instructions

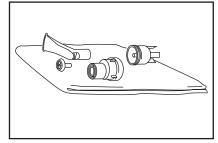
After every use (for both SideStream reusable and disposable)...



Disconnect handset from tubing.



2. Disassemble and wash all parts in warm, soapy water (except the tubing).




3. Rinse in clean water and air dry.

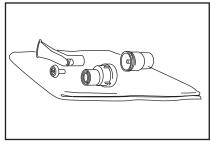
Once each week (for SideStream reusable only)...



 Place parts (except tubing) in water and 2–3 drops of dishwashing liquid.



2. Boil 10 minutes.



3. Rinse in clean water for 2 minutes and air dry.





Philips Respironics
1010 Murry Ridge Lane
Murrysville, PA 15668
Customer Service
+1 724 387 4000
800 345 6443 (toll free, US only)
www.philips.com/respironics
RRDPGH JH 10/20/14 MCI 4106402 PN 1119427